

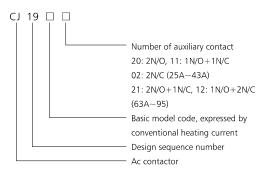
# **CJ19 series Swich-over Capacitor Contactor**

#### 1. General

1.1 Electric ratings: AC50/60Hz, up to 380V;

1.2 Standard: IEC60947-4-1.

### 2. Type Designation





### 3. Normal Operation Conditions

- 3.1 Ambient temperature:  $-5^{\circ}\text{C} \sim +40^{\circ}\text{C}$ , the average during 24 hours should not exceed  $+35^{\circ}\text{C}$ .
- 3.2 Altitude: ≤ 2000m;
- 3.3 Atmosphere conditions: At mounting site, relative humidity not exceed 50% at the max temperature of  $+40^{\circ}$ C, higher relative humidity is allowable under lower temperature. For example, RH could be 90% at  $+20^{\circ}$ C, special measures should be taken to occurrence of dews.
- 3.4 Pollution degree: 3
- 3.5 Installation category: III
- 3.6 Installation conditions : the inclination between installation plane and vertical plane is within  $\pm 50$  .
- 3.7 Impact and shake: the products should locate in the places where there are no obvious impact and shake.

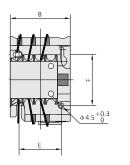
#### 4. Technical Data

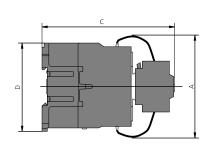
Model		CJ19-25	CJ19-32	CJ19-43	CJ19-63	CJ19-95				
Electric life (×10³)		100	100	100	100	100				
Rated current le (380V) A		17	23	29	43	63				
Power of controlled capacitor	220/230V	6	9	10	15	22				
	380/400V	12	18	20	30	40				
Rated Insulation Voltage Ui (V)		500								
Rated Operational Voltage Ue (V)		380								
Restrained surge capacity		20le								
Operation range		Pick-up: (85%~110%)Us; drop-out: (20%~75%)Us								
Coil power (VA)	Start-up	70	110	110	200	200				
	Holding	8	11	11	20	20				
Control capacity of auxiliary contact		AC-15 360VA; DC-13 33W								
Weight (kg)		0.44	0.63	0.64	1.4	1.5				



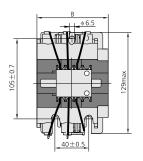
## 5. Electric Diagram

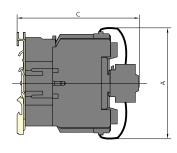
CJ19-25~43





CJ19-63~95





	1		I				
Model	Amax	Bmax	Cmax	Dmax	E	F	Note
CJ19-25	80	47	124	76	34/35	50/60	Screw mount/ - 35mm rail mount
CJ19-32	90	58	132	86	40	48	
CJ19-43	90	58	136	86	40	48	
CJ19-63	132	79	150				
CJ19-95	135	87	158				1

# 6. Wing and Installation

- 6.1 The connection terminals are protected through insulation cover, which is reliable and secure for installation and operation;
- 6.2 For CJ19-25 $\sim$ 43, screws are available for installation, as well as the DIN rail; for CJ19-63 $\sim$ 95, 35mm or 75mm standard rail are available for installation.